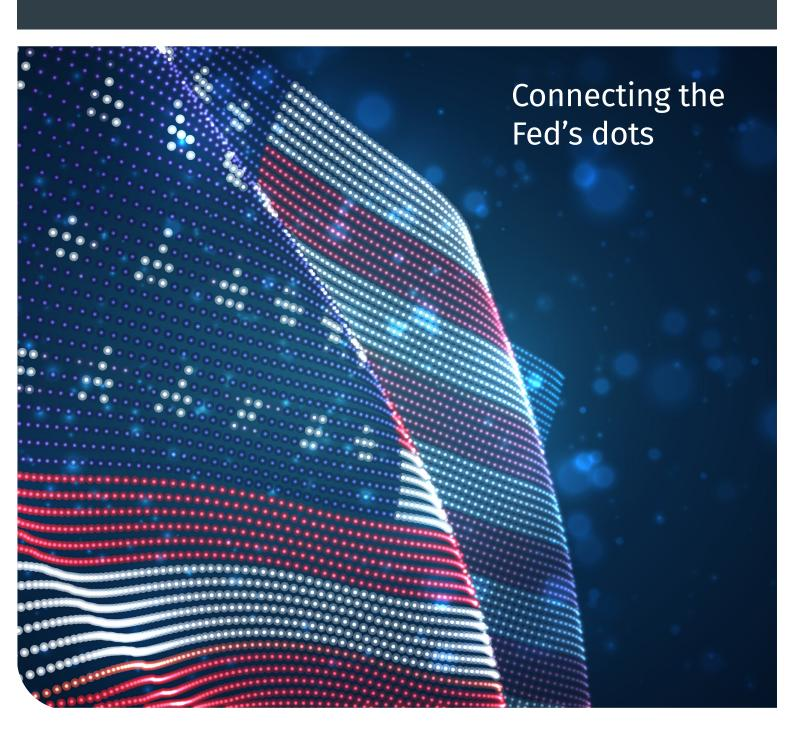


INFOCUS

MACRO COMMENT

FEBRUARY 2022



DISCIPLINED BY NATURE. FLEXIBLE BY DESIGN.

The icons alongside represent our investment process. Through a disciplined provision of investment policy and security selection at the global level, regional portfolio management teams have the flexiblility to construct portfolios to meet the specific requirements of our clients.

HIGHLIGHTED IN THIS PUBLICATION:



GLOBAL STRATEGIC ASSET ALLOCATION





GLOBAL SECURITY
SELECTION

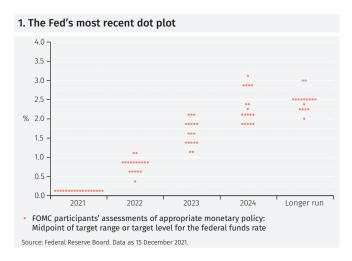


REGIONAL PORTFOLIO CONSTRUCTION

At quarterly meetings, the members of the Federal Open Market Committee (FOMC) are asked for their views on the future evolution of the US economy and the participants' views on the fed funds rate are represented in a 'dot plot'. In this issue of *Infocus*, EFG chief economist Stefan Gerlach looks at how these dots can be interpreted.

Every quarter, the members of the Federal Open Market Committee (FOMC) are asked for their views on the future evolution of the US economy. They are asked how they expect the unemployment rate, real GDP growth, headline PCE inflation, core PCE inflation and the federal funds rate to evolve over the next few years and at what levels they expect them to settle in the 'longer run'.

Financial market commentary, not surprisingly, focuses on FOMC participants' views on the federal funds rate, which are presented in a 'dot plot'. Figure 1 below shows the most recent dot plot, which was released on 15 December 2021.



The dot plot shows individual FOMC members' views about what interest rates they think the FOMC will set at the ends of the coming years and in the longer run to achieve its statutory objectives. Commentators often compute the median dot for the different horizons and interpret them as showing what interest rate FOMC members expect to set and how many times they expect to change interest rates.

Connecting the dots

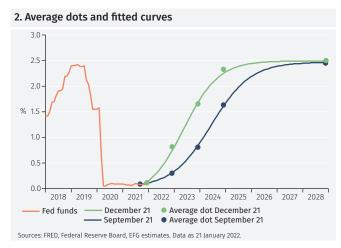
This approach to the dot plots considers them as data but does not go further than that. But the dot plots can be seen as reflecting FOMC participants' views about three aspects of US monetary policy:

- 1. The steady-state value of the federal funds rate, that is, the level of the federal funds rate that is appropriate when economic conditions have 'normalised' in the sense of inflation having returned to the 2% target, real GDP growth having returned to trend and unemployment having reached its steady state level;
- 2. The speed by which that adjustment will take place; and
- 3. The number of months until the midpoint of the adjustment has taken place.

To extract that information, a smooth parametric function – whose parameters capture the steady state level, speed of adjustment and number of months to the midpoint - can be fitted to the data in the dot plots. (The details are presented in the Technical Appendix.)

Figure 2 applies this approach to the dot plots for September and December 2021. Rather than showing all the dots, the average dots for 2021, 2022, 2023, 2024 and the 'longer run' are displayed. In doing so a maturity for the 'long run' must be selected: 7 years (84 months) is used in this analysis.1

The fitted curve is very close to the average dot for the different horizons and thus appears to capture the information in the dot plots well.



¹ The Fed says that the longer run may be in 5- 6 years. Since a too tight definition may constrain the curves, we use 7 years. In any case, the fitted curves tend to become horizontal much before 7 years. See www.federalreserve.gov/monetarypolicy/files/fomcprojtabl20171213.pdf

The fitted curve is a logistic function.2 It involves four parameters, which can be given the following interpretation:

- i. The initial steady-state interest rate level (which is of little interest if only the latter part of the curve is fitted);
- ii. The terminal steady state interest rate;
- iii. The speed of adjustment;
- iv. The time before half of the adjustment has been undertaken.

The function has several desirable properties. First, the line becomes horizontal as horizons in the distant future are considered. Since the longer run is defined by interest rates having settled at their steady state level, this is essential. Second, it allows the process of interest rate changes to have already started or to start sometime in the future. Third, it allows for the case in which FOMC participants believe that the steady state interest rate is below the current level. Fourth, it allows for negative interest rates.

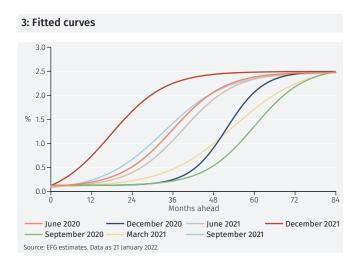
That said, the logistic curve assumes that FOMC members expect interest rates will change from the current level. If they expect them to remain unchanged or change very little, it is difficult to fit the curve. Furthermore, the model cannot capture a situation in which FOMC participants believe that the adjustment to the longer run level may entail a temporary period of over- or under-shooting of the longer run rate.

Covid and the dots

Next, this modelling technique is applied to all the dot plots for 2020-21 (no dot plot was published in March 2020). The resulting curves are shown in Figure 3.

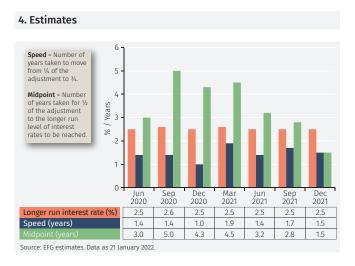
The figure shows that in all cases, the estimated longer run steady state level of interest rates is about 2.5% (and, as expected, very close to the average dot for the longer run). Furthermore, the slopes of the curves appear similar, implying that the speed of adjustment to the longer run is broadly similar. Finally, the midpoint of the adjustment appears to vary. In June 2020, half the adjustment was expected to be achieved in 36 months, rising to 60 months in September the same year. It then started to fall, reaching a little less than 24 months by December 2021.

Focusing on the curve estimated on the most recent dot plot of last December, the estimates suggest interest rate increases in



March, September and December 2022; March, June, September and December 2023; and June and December 2024, when rates are estimated at 2.25%. That forecast relies on data that are now more than a month old and likely to be revised when the next dot plot is released in March. Thus, it is merely illustrative.

The longer-term interest rates, speed of adjustment and distance to the midpoint are all estimated directly when fitting the curves and are presented in Figure 4. Speed is here measured by the number of years it takes to move from 1/4 of the adjustment to 3/4, and the midpoint is measured by the number of years it takes for 1/2 of the adjustment to the longerrun level of interest rates to be reached.



As already seen, the longer-run interest rate is estimated to be about 2.5% and the speed of adjustment about 1.5 years, except in December 2020 when it is estimated to be 1 year. By contrast, the estimated number of years to the midpoint varies between 1.5 and 5 years.

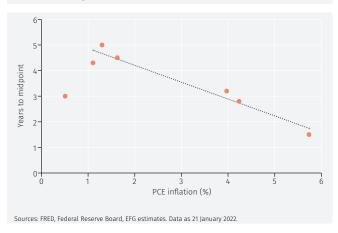
² The function looks like a flattened S: it is initially horizontal, then rises (or falls) until it reaches a new level at which it becomes horizontal again.

The determinants of the changing curves

Having estimated the three variables that determine the shape of the curve, it is natural to ask how they vary with the state of the economy. A simple way to do so, is to compute the correlations between these three quantities and the rates of inflation and unemployment the month before the FOMC meetings (to account for reporting lags).

While most of the correlations are insignificant, there is a strong negative (-0.76) and significant correlation between PCE inflation and the time to the midpoint of the adjustment, as shown in Figure 5. With inflation below 2%, the dot plots of June 2020 - March 2021 signalled no interest rate increase for at least the coming three years. However, as inflation rose increasingly above 2%, the dot plots of June - December 2021 signalled that interest rate adjustments were imminent. Thus, the Fed's thinking in this period about when to start raising interest rates appears largely determined by inflation.

5. Years to midpoint

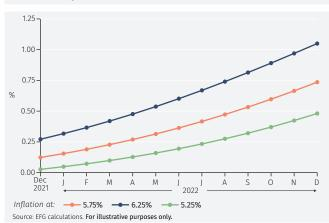


Simulations

Figure 5 suggests that a one percentage point increase in inflation will make the FOMC want to complete half of the adjustment to the new longer run level of interest rates about 0.7 years earlier. This makes it possible to form a view of the path of interest rates that the FOMC might expect for alternative inflation rates.

Figure 6 shows the curve estimated on the December 2021 dot plot, for which the inflation rate in November was about 5.75%. That curve suggests three interest rate increases in March, September and December 2022.3

6. Simulated paths for different inflation rates



The figure also shows a curve assuming that inflation in November had been 6.25%, that is, 0.5% higher. That curve suggests that the FOMC would have raised rates immediately in December 2021 and that it would do so again in June, September and December 2022.

Finally, the figure contains a hypothetical interest path under the assumption that inflation in November 2021 had been 5.25%, that is, 0.5% lower. That curve shows two increases in June and December 2022.

These interest rate paths are far too simple to be interpreted as forecasts as they only consider how a single macroeconomic variable, inflation, impacts on the FOMC's expectations of its future interest rate decisions. Nevertheless, they may serve as one input into a broader judgemental analysis of the outlook for US monetary policy.

Conclusions

With the FOMC ready to start the process of raising interest rates, market attention will focus on the dot plots associated with future FOMC meetings. The evidence to date suggests that the federal funds rate is likely to be changed imminently and eventually plateau at 2.5%, and that the Fed is reactive to changes in the inflation outlook. Whether this will continue to be the case remains to be seen.

³ These guesses assume that the Fed is more likely to raise rates in the months in which it releases updated projections.

TECHNICAL APPENDIX

The fitted curves follow the logistic function, which can be written as (where i denotes the individual FOMC participant and h the projection horizon):

$$R_{i,h} = A_0 + A_1 \times \{\exp(z)/(1 + \exp(z))\} + V_{i,h}$$

where $z = A_2 \times (m - A_2)$ where m denotes of the number of months at the relevant dots. For the longer run it is assumed that h = 84months.

The longer run, steady state value of the interest rate is given by A_0 and initial value (asymptote) by $A_0 + A_1$. The speed of adjustment (in months) is given by $ln(9)/A_2$, and the midpoint is given by A_3 .

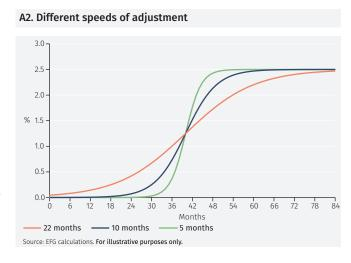
This functional form is suitably flexible for modelling the dots. Figure A1 shows how the curve can easily handle different initial values and steady-state values for the interest rates. (There is no requirement that the initial level must be below the steadystate level or that either level is positive.) Three possibilities are considered in the figure: interest rates rise from 0 to 2.5%; they rise from 0 to 3%; and they rise from 1 to 2.5%.

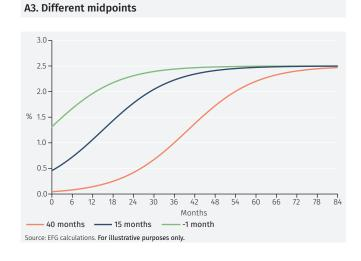
Figure A2 considers three different adjustment speeds. In the first case the adjustment speed is set such that it takes 22 months for 1/4 to 3/4 of the adjustment to take place; in the second case that adjustment takes 10 months; and in the third it takes 5 months.

Figure A3 shows how changes in the midpoint affect the curve. In the first case, in which the midpoint is 40 months away, interest rates are expected to remain constant for a few months before starting to rise.4 In the second case, in which the midpoint is 15 months ahead, some of the adjustment has already taken place but the speed of increases is expected to pick up. Finally, in the third case, the midpoint was reached one month ago, implying that while interest rates are expected to rise further, the rate of increase is expected to slow.

A1. Different initial and terminal values for fed funds rate 3.0 -2.5 2.0 1.5 1.0 0.5 - 0 to 2.5% - 0 to 3% 1 to 2.5%

Source: EFG calculations. For illustrative purposes only





The number of months it takes before the interest rate starts to rise depends on the speed by which they rise and how much they must change before reaching the steady state level.

Important Information

The value of investments and the income derived from them can fall as well as rise, and past performance is no indicator of future performance. Investment products may be subject to investment risks involving, but not limited to, possible loss of all or part of the principal invested.

This document does not constitute and shall not be construed as a prospectus, advertisement, public offering or placement of, nor a recommendation to buy, sell, hold or solicit, any investment, security, other financial instrument or other product or service. It is not intended to be a final representation of the terms and conditions of any investment, security, other financial instrument or other product or service. This document is for general information only and is not intended as investment advice or any other specific recommendation as to any particular course of action or inaction. The information in this document does not take into account the specific investment objectives, financial situation or particular needs of the recipient. You should seek your own professional advice suitable to your particular circumstances prior to making any investment or if you are in doubt as to the information in this document.

Although information in this document has been obtained from sources believed to be reliable, no member of the EFG group represents or warrants its accuracy, and such information may be incomplete or condensed. Any opinions in this document are subject to change without notice. This document may contain personal opinions which do not necessarily reflect the position of any member of the EFG group. To the fullest extent permissible by law, no member of the EFG group shall be responsible for the consequences of any errors or omissions herein, or reliance upon any opinion or statement contained herein, and each member of the EFG group expressly disclaims any liability, including (without limitation) liability for incidental or consequential damages, arising from the same or resulting from any action or inaction on the part of the recipient in reliance on this document. The availability of this document in any jurisdiction or country may be contrary to local law or regulation and persons who come into possession of this document should inform themselves of and observe any restrictions. This document may not be reproduced, disclosed or distributed (in whole or in part) to any other person without prior written permission from an authorised member of the EFG group.

This document has been produced by EFG Asset Management (UK) Limited for use by the EFG group and the worldwide subsidiaries and affiliates within the EFG group. EFG Asset Management (UK) Limited is authorised and regulated by the UK Financial Conduct Authority, registered no. 7389746. Registered address: EFG Asset Management (UK) Limited, Leconfield House, Curzon Street, London W1J 5JB, United Kingdom, telephone +44 (0)20 7491 9111.

If you have received this document from any affiliate or branch referred to below, please note the following:

Information for investors in Australia:

This document has been prepared and issued by EFG Asset Management (UK) Limited, a private limited company with registered number 7389746 and with its registered office address at Leconfield House, Curzon Street, London WIJ 5JB (telephone number +44 (0)20 7491 9111). EFG Asset Management (UK) Limited is regulated and authorized by the Financial Conduct Authority No. 536771. EFG Asset Management (UK) Limited is exempt from the requirement to hold an Australian financial services licence in respect of the financial services it provides to wholesale clients in Australia and is authorised and regulated by the Financial Conduct Authority of the United Kingdom (FCA Registration No. 536771) under the laws of the United Kingdom which differ from Australian laws. This document is confidential and intended solely for the use of the person to whom it is given or sent and may not be reproduced, in whole or in part, to any other person.

ASIC Class Order CO 03/1099

EFG Asset Management (UK) Limited notifies you that it is relying on the Australian Securities & Investments Commission (ASIC) Class Order CO 03/1099 (Class Order) exemption (as extended in operation by ASIC Corporations (Repeal and Transitional Instrument 2016/396) for UK Financial Conduct Authority (FCA) regulated firms which exempts it from the requirement to hold an Australian financial services licence (AFSL) under the Corporations Act 2001 (Cth) (Corporations Act) in respect of the financial services we provide to you.

UK Regulatory Requirements

The financial services that we provide to you are regulated by the FCA under the laws and regulatory requirements of the United Kingdom which are different to Australia. Consequently any offer or other documentation that you receive from us in the course of us providing financial services to you will be prepared in accordance with those laws and regulatory requirements. The UK regulatory requirements refer to legislation, rules enacted pursuant to the legislation and any other relevant policies or documents issued by the FCA.

Your Status as a Wholesale Client

In order that we may provide financial services to you, and for us to comply with the Class Order, you must be a 'wholesale client' within the meaning given by section 761G of the Corporations Act. Accordingly, by accepting any documentation from us prior to the commencement of or in the course of us providing financial services to you, you:

- $\boldsymbol{\cdot}$ warrant to us that you are a 'wholesale client';
- \cdot agree to provide such information or evidence that we may request from time to time to confirm your status as a wholesale client;
- agree that we may cease providing financial services to you if you are no longer a wholesale client or do not provide us with information or evidence satisfactory to us to confirm your status as a wholesale client; and
- · agree to notify us in writing within 5 business days if you cease to be a 'wholesale client' for the purposes of the financial services that we provide to you.

Bahamas: EFG Bank & Trust (Bahamas) Ltd. is licensed by the Securities Commission of The Bahamas pursuant to the Securities Industry Act, 2011 and Securities Industry Regulations, 2012 and is authorised to conduct securities business in and from The Bahamas including dealing in securities, arranging deals in securities, managing securities and advising on securities. EFG Bank & Trust (Bahamas) Ltd. is also licensed by the Central Bank of The Bahamas pursuant to the Banks and Trust Companies Regulation Act, 2000 as a Bank and Trust company.

Bahrain: EFG AG Bahrain Branch is regulated by the Central Bank of Bahrain with registered

office at Bahrain Financial Harbour, West Tower – 14th Floor, Kingdom of Bahrain.

Bermuda: EFG Wealth Management (Bermuda) Ltd. is an exempted company incorporated in Bermuda with limited liability. Registered address: Thistle House, 2nd Floor, 4 Burnaby Street, Hamilton HM 11, Bermuda.

Cayman Islands: EFG Bank is licensed by the Cayman Islands Monetary Authority for the conduct of banking business pursuant to the Banks and Trust Companies Law of the Cayman Islands. EFG Wealth Management (Cayman) Ltd. is licensed by the Cayman Islands Monetary Authority for the conduct of trust business pursuant to the Banks and Trust Companies Law of the Cayman Islands, and for the conduct of securities investment business pursuant to the Securities Investment Business Law of the Cayman Islands.

Chile: EFG Corredores de Bolsa SpA is licensed by the Comisión para el Mercado Financiero ("Ex SVS") as a stock broker authorised to conduct securities brokerage transactions in Chile and ancillary regulated activities including discretionary securities portfolio management, arranging deals in securities and investment advice. Registration No: 215. Registered address: Avenida Isidora Goyenechea 2800 Of. 2901, Las Condes, Santiago.

Cyprus: EFG Cyprus Limited is an investment firm established in Cyprus with company No. HE408062, having its registered address at Kennedy 23, Globe House, 6th Floor, 1075, Nicosia, Cyprus. EFG Cyprus Limited is authorised and regulated by the Cyprus Securities and Exchange Commission (CySEC)

Dubai: EFG (Middle East) Limited is regulated by the Dubai Financial Services Authority with a registered address of Gate Precinct Building 05. Level 07. PO Box 507245. Dubai. UAE.

Guernsey: EFG Private Bank (Channel Islands) Limited is licensed by the Guernsey Financial Services Commission

Hong Kong: EFG Bank AG is authorised as a licensed bank by the Hong Kong Monetary Authority pursuant to the Banking Ordinance (Cap. 155, Laws of Hong Kong) and is authorised to carry out Type 1 (dealing in securities), Type 4 (advising on securities) and Type 9 (asset management) regulated activity in Hong Kong.

Jersey: EFG Wealth Solutions (Jersey) Limited is regulated by the Jersey Financial Services Commission in the conduct of investment business under the Financial Services (Jersey) Law 1998

Liechtenstein: EFG Bank von Ernst AG is regulated by the Financial Market Authority Liechtenstein, Landstrasse 109, PO. Box 279, 9490 Vaduz, Liechtenstein.

Luxembourg: EFG Bank (Luxembourg) S.A. is listed on the official list of banks established in Luxembourg in accordance with the Luxembourg law of 5 April 1993 on the financial sector (as amended) (the "Law of 1993"), held by the Luxembourg supervisory authority (Commission de Surveillance du Secteur Financier), as a public limited company under Luxembourg law (société anonyme) authorised to carry on its activities pursuant to Article 2 of the Law of 1993. Luxembourg residents should exclusively contact EFG Bank (Luxembourg) S.A., 56 Grand Rue, Luxembourg 2013 Luxembourg, telephone +352 264541, for any information regarding the services of EFG Bank (Luxembourg) S.A.

Monaco: EFG Bank (Monaco) SAM is a Monegasque Public Limited Company with a company registration no. 90 S 02647 (Registre du Commerce et de l'Industrie de la Principauté de Monaco). EFG Bank (Monaco) SAM is a bank with financial activities authorised and regulated by the French Prudential Supervision and Resolution Authority and by the Monegasque Commission for the Control of Financial Activities. Registered address: EFG Bank (Monaco) SAM, Villa les Aigles, 15, avenue d'Ostende – BP 37 – 98001 Monaco (Principauté de Monaco), telephone: +377 93 15 11 11. The recipient of this document is perfectly fluent in English and waives the possibility to obtain a French version of this publication.

People's Republic of China ("PRC"): EFG Bank AG Shanghai Representative Office is approved by China Banking Regulatory Commission and registered with the Shanghai Administration for Industry and Commerce in accordance with the Regulations of the People's Republic of China for the Administration of Foreign-invested Banks and the related implementing rules. Registration No: 310000500424509. Registered address: Room 65T10, 65 F, Shanghai World Financial Center, No. 100, Century Avenue, Pudong New Area, Shanghai. The business scope of EFG Bank AG Shanghai Representative Office is limited to non-profit making activities only including liaison, market research and consultancy.

Portugal: The Portugal branch of EFG Bank (Luxembourg) S.A. is registered with the Portuguese Securities Market Commission under registration number 393 and with the Bank of Portugal under registration number 280. Taxpayer and commercial registration number: 980649439. Registered address: Av. da Liberdade, No 131, 60 Dto – 1250-140 Lisbon, Portugal.

Singapore: The Singapore branch of EFG Bank AG (UEN No. T03FC6371) is licensed by the Monetary Authority of Singapore as a wholesale bank to conduct banking business and is an Exempt Financial Adviser as defined in the Financial Advisers Act and Exempt Capital Markets Services Licensee as defined in the Securities and Futures Act.

Switzerland: EFG Bank AG, Zurich, including its Geneva and Lugano branches, is authorised and regulated by the Swiss Financial Market Supervisory Authority (FINMA). Registered address: EFG Bank AG, Bleicherweg 8, 8001 Zurich, Switzerland. Swiss Branches: EFG Bank SA, 24 quai du Seujet, 1211 Geneva 2 and EFG Bank SA, Via Magatti 2 6900 Lugano.

United Kingdom: EFG Private Bank Limited is authorised by the Prudential Regulation Authority and regulated by the Financial Conduct Authority and the Prudential Regulation Authority, registered no. 144036. EFG Private Bank Limited is a member of the London Stock Exchange. Registered company no. 2321802. Registered address: EFG Private Bank Limited, Leconfield House, Curzon Street, London W1J 5JB, United Kingdom, telephone +44 (0)20 7491 9111. In relation to EFG Asset Management (UK) Limited please note the status disclosure appearing above.

United States: EFG Asset Management (UK) Limited is an affiliate of EFG Capital, a U.S. Securities and Exchange Commission ("SEC") registered broker-dealer and member of the Financial Industry Regulatory Authority ("FINRA") and the Securities Investor Protection Corporation ("SIPC"). None of the SEC, FINRA or SIPC, have endorsed this document or the services and products provided by EFG Capital or its U.S. based affiliate, EFGAM Americas. EFGAM Americas is registered with the SEC as an investment adviser. Securities products and brokerage services are provided by EFG Capital, and asset management services are provided by EFGAM Americas. EFG Capital and EFGAM Americas are affiliated by common ownership and may maintain mutually associated personnel. This document is not intended for distribution to U.S. persons or for the accounts of U.S. persons except to persons who are "qualified purchasers" (as defined in the United States Investment Company Act of 1940, as amended (the "Investment Company Act")) and "accredited investors" (as defined in Rule 501(a) under the Securities Act). Any securities referred to in this document will not be registered under the Securities Act or qualified under any applicable state securities statutes. Any funds referred to in this document will not be registered as investment companies under the Investment Company Act. Analysts located outside of the United States are employed by non-US affiliates that are not subject to FINRA regulations.