

Outlook 2024

Our top 10 themes for the year ahead





Contents

Theme	Theme Outlook 2024					
Introduction						
01.	World economy has a soft landing	4				
02.	Productivity gains	5				
03.	Fiscal fragility	6				
04.	Political turbulence	7				
05.	Demography is (still) destiny	8				
06.	Weight loss and consumer staples	9				
07.	Clean energy transition	10				
08.	Undervalued currencies recover	11				
09.	Bond opportunities	12				
10.	Favour small cap stocks	13				



Outlook 2024 Introduction

Welcome to EFG's Outlook 2024 where we outline our top ten themes for the year ahead as well as review how well our predictions for 2023 did.

With the global economy surprisingly resilient in 2023, our baseline scenario for 2024 is a soft landing. There is a small probability of a more benign alternative where growth carries on with little turbulence, helped by productivity gains. The potential impact of generative artificial intelligence (AI) on productivity is already being seen, indeed it played a part in creating some of the imagery in this Outlook publication. China should settle into a period of slower growth, but it faces the challenge of not letting adverse demographics undermine its growth. We expect bond market vigilantes to continue to put pressure on governments running irresponsible fiscal positions, with a high budget deficit a particular problem for the US, something that could play a part in the 2024 presidential election.

If 2023 was the year of the surge in AI's popularity we think that weight loss drugs will be its successor in 2024. In turn this provides an interesting proposition for the consumer staples sector, the 2023 performance was dampened by the potential effect of weight loss drugs on food demand. Another area we expect to regain momentum is the clean energy transition, helped by interest rates coming off their peaks. In our 2023 Outlook we had expected a weaker dollar trend, noting that the Japanese yen was notably undervalued. We therefore expect the yen to begin to recover. Finally we continue to favour small caps, with stock selection key.

Moz Afzal, Chief Investment Officer



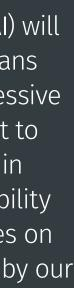
Theme 01. World economy has a soft landing

Our most likely scenario is for a soft landing for the world economy in 2024 with global growth around 2.5%-3%.

We think the US will avoid a marked recession and grow faster than most other advanced economies, as it did in 2023. Emerging and developing economies

should outpace advanced economies, although China will likely settle into a pattern of slower growth (around 4.0% to 4.5%). The pattern of growth between different sectors will continue to shift. Spending on physical goods (working from home equipment, for example), which soared in the pandemic, gave way to greater spending on services (leisure, transport and entertainment) as economies re-opened. A shift back towards goods production (notably in the electronics

industry, helped by the rapid development of AI) will be a feature of 2024. A soft landing is by no means certain, however. There is a risk that prior aggressive increases in interest rates will cause a larger hit to economic growth and inflation than we expect in our baseline scenario. There is a smaller probability of a more benign alternative: that growth carries on with little turbulence. That could be supported by our second main theme: productivity gains.



Annualised US productivity gains

2023 third quarter annualised

5.2%

10-years pre-pandemic annualised

1.2%

Source: LSEG and EFGAM calculations. 6 December 2023. The left bar represents one quarter's data annualised while the bar on the right is 10-years of data pre-pandemic annualised.

Theme 02. Productivity gains

Economist Robert Solow famously said in 1987 that the computer age was everywhere except for the productivity statistics. It may finally have arrived.

US productivity (output per hour in the non-farm business sector) grew at a rate of just 1.2% p.a. in the ten-years prepandemic. Its surge to an annualised rate of 5.2% in the third quarter of 2023 rekindled hopes of a technology-driven productivity renaissance. That, however, exaggerates the potential improvement. McKinsey estimates generative AI could boost labour productivity by 0.1% to 0.6% p.a. up to 2040.¹ That suggests a modest improvement, to around 1.5% p.a., is feasible. With continued population growth, the US would then be set to maintain GDP growth of around 2% p.a.

The effects of generative AI in improving productivity are already seen in certain sectors. Its use in the consulting sector has been widely reported. Legal services, the creative industries and (after some hesitation) the education sector are also likely to benefit from it. AI cannot replace all jobs, of course, despite some claims to the contrary, although it represents an exciting prospect that has the potential to bring about meaningful change.²

¹ https://www.mckinsey.com/capabilities/mckinsey-digital/our-insights/the-economic-potentialof-generative-ai-the-next-productivity-frontier

² At the UK's AI Summit in November, Elon Musk said "You can have a job if you want to have a job for personal satisfaction but AI can do everything". https://www.bbc.co.uk/news/uk-67302048

Theme 03. Fiscal fragility

Governments around the world are burdened with high budget deficits and debt levels. It is especially problematic in the US where there is a structural imbalance between revenues and spending.

US fiscal conservatives stress the need to cut government spending or raise taxes. To be sure, they are the only credible solutions. But reversing the tax cuts of recent years (technically, allowing them to expire on 31 December 2025) will be politically difficult. There are also multiple pressures on government spending: the (well-known for years) upward trend in health and social security spending in an ageing population are compounded by upward pressure on defence and infrastructure spending and, now, higher interest payments on government debt.

'Inflating away the debt' is sometimes suggested as a way out of the problem. That is, tolerating a structural argument for an upwardhigher level of inflation which would sloping yield curve. reduce the real value of outstanding debt while raising nominal GDP.

However, that would provide only temporary relief as higher inflation would elicit Federal Reserve tightening and higher rates in the future. Another option - default must surely be unconscionable.

The bond market vigilantes will continue to put pressure on governments running irresponsible fiscal positions in 2024. It would be naïve to think the US could be immune from such pressures. Notably, the appetite for US bonds from foreign investors cannot be relied on. Expect fiscal fragility and the bond market's nervousness about it to remain a theme. Increased concern about the risk of holding longer-maturity bonds is a





Theme 04. Political turbulence

More than half of the world's population live in countries in which there will be national elections in 2024. The US elections - with the possibility of Mr Trump's return to the White House – will attract the most attention and are potentially the most consequential.

More than 4 billion people live in the 76 countries that will hold national elections in 2024.³ The extent to which these are truly democratic and can be expected to lead to change varies. Vladimir Putin is almost certain to be re-elected

for a third consecutive term and 'strong men' will A big increase in customs duties (to 10% on all remain in charge elsewhere. Bucking that trend, imports) is also proposed: it might be politically Mexico will likely elect a woman as president. popular but it would do little to help reduce the In India's elections, expected in April-May, US budget deficit. Narendra Modi's BJP party is widely expected 2023 was the third year of the presidential to be re-elected. In the UK, the governing Conservative Party faces a stiff challenge from election cycle in the US. Such third years have the opposition Labour Party. Elections to the seen an average drawdown (from peak to European parliament are held in the 27 member trough) in the S&P 500 index of 11.7%.⁴ The two states. But it is America's presidential election drawdowns in 2023 were 7.8% (2 February to 3 that will be the most significant. Donald Trump March) and 10.3% (31 July to 27 October). The recovery from 27 October is currently 10.6%. has pledged an end to the Russia-Ukraine war "in 24 hours" if he returns to the White House. The pattern seems to align quite well with An easier regulatory environment for big tech and previous third year experience. banking and the maintenance of low corporate and personal taxes are also likely on his agenda.


N.B. image was generated using AI

Looking ahead to 2024, previous fourth year experience is for a larger drawdown (13.7%) but a larger recovery (23.9%) than in third years. In short, higher volatility but with potentially larger upside.

³ Source: The Economist https://www.economist.com/interactive/theworld-ahead/2023/11/13/2024-is-the-biggest-election-year-in-history

⁴ Source: Strategas. Data for 1962-2020.





Theme 05. Demography is (still) destiny

It has often been said that demographics is destiny: for any economy, the size of its population, its age distribution and how many people are working are key drivers of economic progress.

Japan has seen adverse demographics undermine its growth for several decades. China is entering a similar phase. Between now and 2100, China's population will shrink by 650m, according to UN population projections. It will lose as many people as the current population of Latin America.

The speed of the decline in China's population in the next two decades will be similar to that seen in Japan from its peak but will then accelerate.

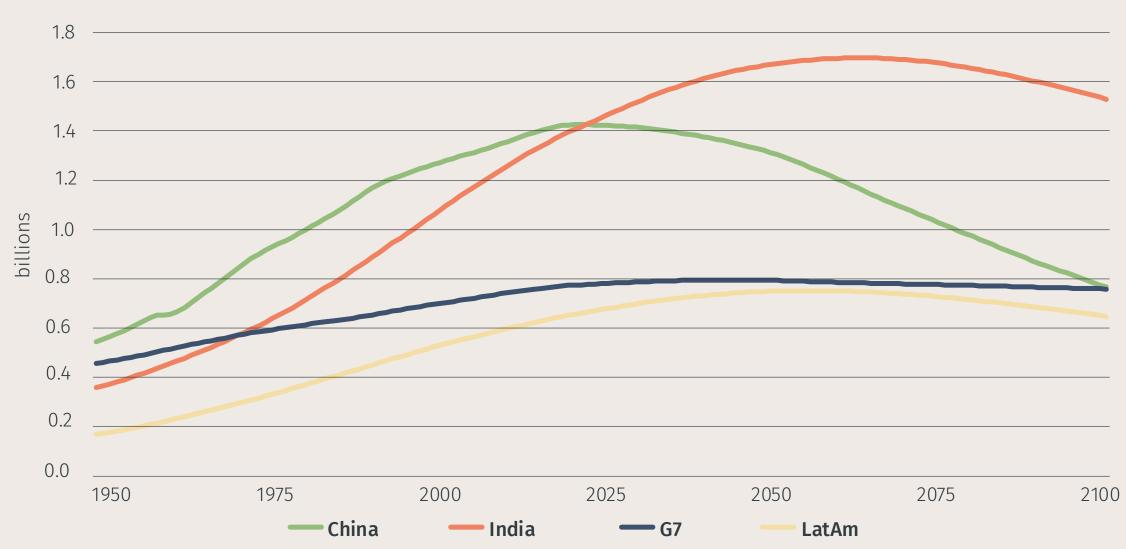
Countries can adapt to the challenges of a shrinking population. Participation rates (the proportion of the population working or seeking work) can increase through later retirement and a higher female participation rate, for example. Both have been seen in Japan. Measures to improve productivity can be encouraged. South Korea's population is expected to decline markedly in the coming decades, given the extremely low fertility rate, but it has had one of the strongest increases in productivity in recent years: maintaining this will be important.

⁵ The gains from Japan's abandonment of autarky in the mid-nineteenth century were 7% of GDP, according to one study (Bernhofen, Daniel M. and John C. Brown (2005) "An Empirical Assessment of the Comparative Advantage Gains from Trade: Evidence from Japan," American Economic Review, 95(1), 208-25. That is similar to the IMF's recent estimate of the loss to world GDP of increased trade fragmentation. https://www.imf. org/en/Blogs/Articles/2023/08/28/the-high-cost-of-global-economic-fragmentation

China faces the additional challenge posed by its greater recent emphasis on domestically-orientated growth. Japan and Korea have seen their economies prosper in the face of demographic challenges as a result of remaining open to international trade. China risks forgoing those gains.

In countries where populations are projected to expand rapidly, the same issues apply in reverse. Finding enough jobs for the rapidly growing young populations of Africa is an enormous challenge.

Demographics is destiny: but how different economies rise to the challenges it poses will be a key theme of 2024⁵.



Population trends



N.B. image was generated using AI

Source: United Nations population projections, 2023 medium variant. Projections from 2023 onwards

Theme 06. Weight loss and consumer staples

The popularity of weight loss drugs will, we think, surge in 2024. The potential market is huge. But the impact on the consumer staples sector has been exaggerated.

More than two thirds of adults in the UK and US are obese or overweight. The potential for the use of weight loss drugs is huge. The growth of the market and its influence could well be 2024's parallel to 2023's AI theme: an innovation that rapidly becomes adopted. Effective use of weight loss drugs can have far-reaching consequences: directly because of reduced demand for food; indirectly, due to potentially less pressure on healthcare systems. The big question is whether such drugs turn out to be just a variant of the many diets that have promised, but failed to deliver, weight loss in the past.

The potential effect of weight loss drugs in reducing food demand was a contributory factor to the performance of the consumer staples sector in 2023. Additionally, sales growth slowed for consumer staples companies (largely because of lower inflation); and higher long-term interest rates adversely affected the valuations of what is a traditionally defensive sector.

The global consumer staples sector is, as a result, undervalued on the basis of our proprietary assessment. We think valuations adequately reflect the risks involved. This is our main contrarian sectoral investment theme for 2024.

01.00/17

5

The growth of the market and its influence could well be 2024's parallel to 2023's Al theme



By 2030 we believe that the investment required for net zero will be




10 | Outlook 2024



Theme 07. Clean energy transition

The transition from fossil fuels to clean energy remains of utmost importance but progress stalled in 2023. We see it regaining momentum in 2024.

The International Energy Agency's latest projections see investment in clean energy rising from USD1.8 tr in 2023 to over USD4 tr per year in the 2030s. The demise of the ICE (internal combustion engine) age and the rise of electric vehicles is already clearly underway. That will need to be accompanied by clean energy power generation, new supply lines and improved energy efficiency. Yet, 2023 saw a marked setback in some of these projects, including the failure of the UK's auction of the next generation of offshore wind generation rights. 2024 will see, we think, such projects get back on track. Wind, solar and battery storage projects were adversely affected by higher financing costs as interest rates rose in 2023 and, in some cases, the setting of unrealistically low future price guarantees. We see a much more positive outlook for 2024. Valuations of companies in those sectors price in little prospect of future growth, which seems highly unrealistic. Globally, there is a strong policy incentive to meet renewable energy capacity additions. Moreover, financing of this seems readily available, not least because of the number of investors increasing their allocations to ESG investment in general and decarbonisation technologies in particular. N.B. image was generated using AI





Source: Getty Images

Theme 08. Undervalued currencies recover

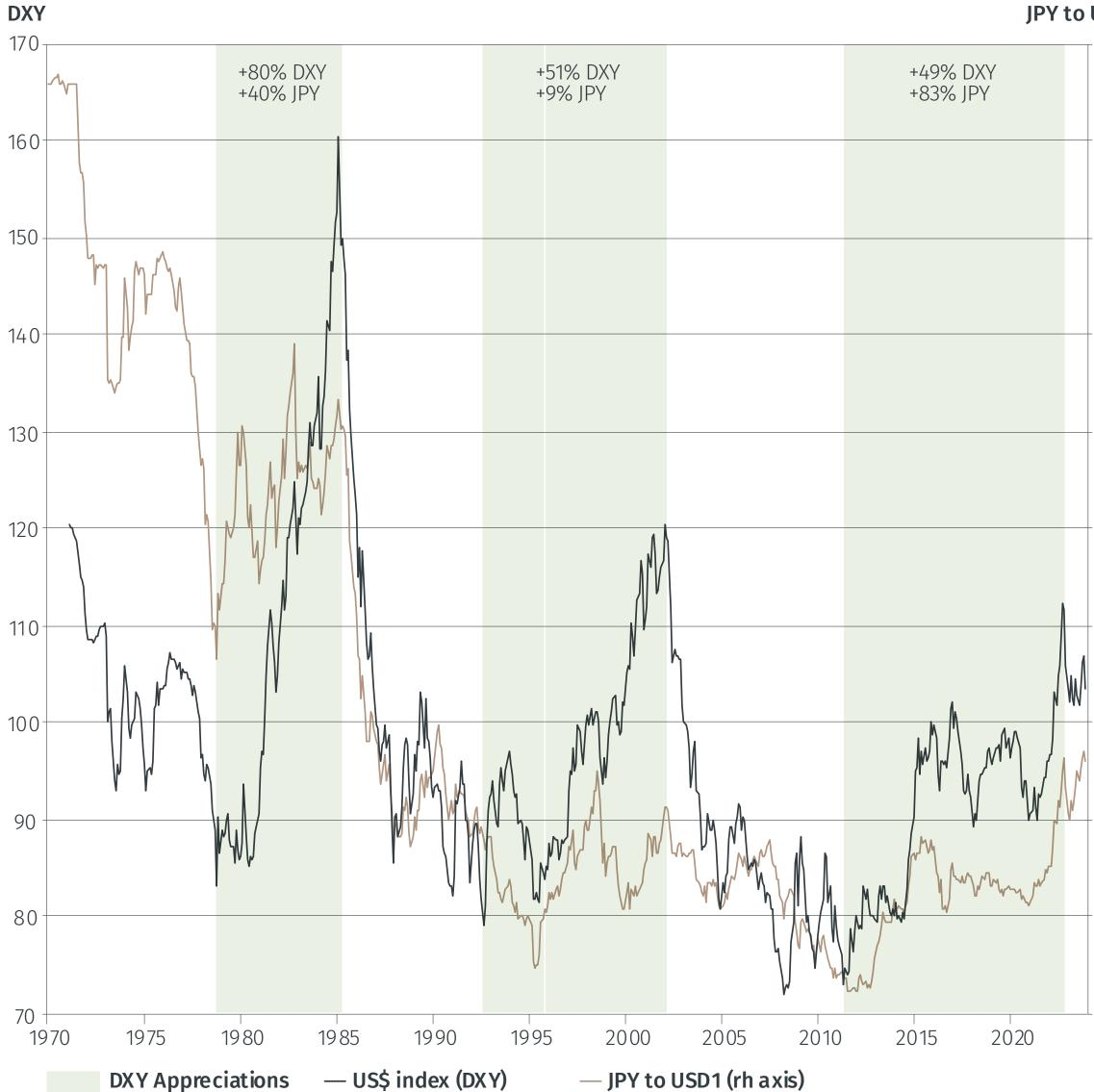
The long upward trend in the US dollar's valuation on its nominal and real exchange rate indices came to an end, we think in late 2022.

We expected a downward trend starting from then, which has occurred. But the pattern of dollar weakness has been uneven against different currencies. Indeed, the dollar has remained strong against the yen.

The result is that the Japanese yen appears to be undervalued on almost all measures of purchasing power parity and equilibrium exchange rates.

2024 will be a year when that undervaluation of the yen is, we think, corrected. The move away from Japan's zero interest rate policy, a continued recovery in the Japanese economy and renaissance in Japan's corporate sector will drive the appreciation.

Dollar - yen divergence



Source: LSEG and EFGAM calculations; 1 December 2023.

Past performance is not indicative of future results.

JPY to USD1 370 340 -310 280 -250 -220 190 160

130

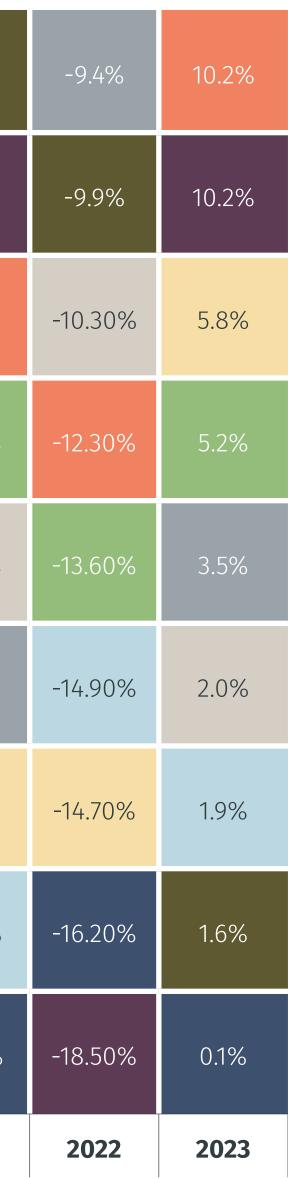
100

70

Bond returns by sector and year

	22.4%	8.2%	1.5%	14.3%	17.3%	1.0%	22.8%	54.5%	6.0%
	7.3%	7.5%	1.3%	10.7%	14.3%	-0.4%	14.5%	11.0%	3.1%
	-1.40%	6.10%	-0.30%	9.90%	10.40%	-1.20%	13.10%	9.90%	1.00%
	-1.50%	4.80%	-0.70%	6.10%	8.20%	-1.30%	12.60%	9.50%	-1.00%
	-2.60%	3.60%	-1.40%	5.90%	7.40%	-1.80%	9.50%	9.20%	-1.00%
	-4.10%	0.60%	-2.70%	4.70%	7.30%	-2.50%	8.40%	7.00%	-1.60%
	-4.30%	0.00%	-3.20%	2.10%	6.40%	-2.50%	6.80%	6.50%	-1.70%
	-4.30%	-0.80%	-3.30%	1.70%	3.00%	-3.40%	6.40%	5.30%	-4.70%
	-8.60%	-1.90%	-10.40%	1.70%	2.50%	-4.10%	5.60%	3.90%	-6.60%
	2013	2014	2015	2016	2017	2018	2019	2020	2021
US convertibles US TIPS Global aggregatex Global government Emerging markets hard currency Em							Emerging		
	US mortgages Global High Yield US IG Corporate Source: Bloomberg. 20								
12	Past performance is n								

12 | Outlook 2024



ng markets local currency

2023 are year to 12 December 2023. Past performance is not indicative of future results.

Theme 09. Bond opportunities

We see three interesting opportunities in bond markets for 2024.

First, shorter-dated maturities have historically offered protection against the reinvestment risk associated with declining short-term interest rates. We favour three to five year maturities in government and investment grade corporate debt. Second, inflationlinked bonds appear attractive because of the high real yield which they now offer and the fact that they do not already price in too high an inflation outlook. They have historically offered a good opportunity for bond investors with the potential to also provide protection from an inflation surprise. Third, selected convertible bonds can provide the security associated with fixed income exposure and the upside potential from (especially small cap) equities.



Source: Getty Images

Theme 10. Favour small cap stocks

A favouring of small cap stocks, one of our themes for 2023, did not work out too well, but we maintain that theme for 2024.

The small cap sector is a broad universe and active sector where stock selection is important. In 2023, for example, the US small cap bank sector was particularly weak; and small cap 'zombie companies' - those with insufficient earnings to cover interest expenses – were a drag on the overall market.

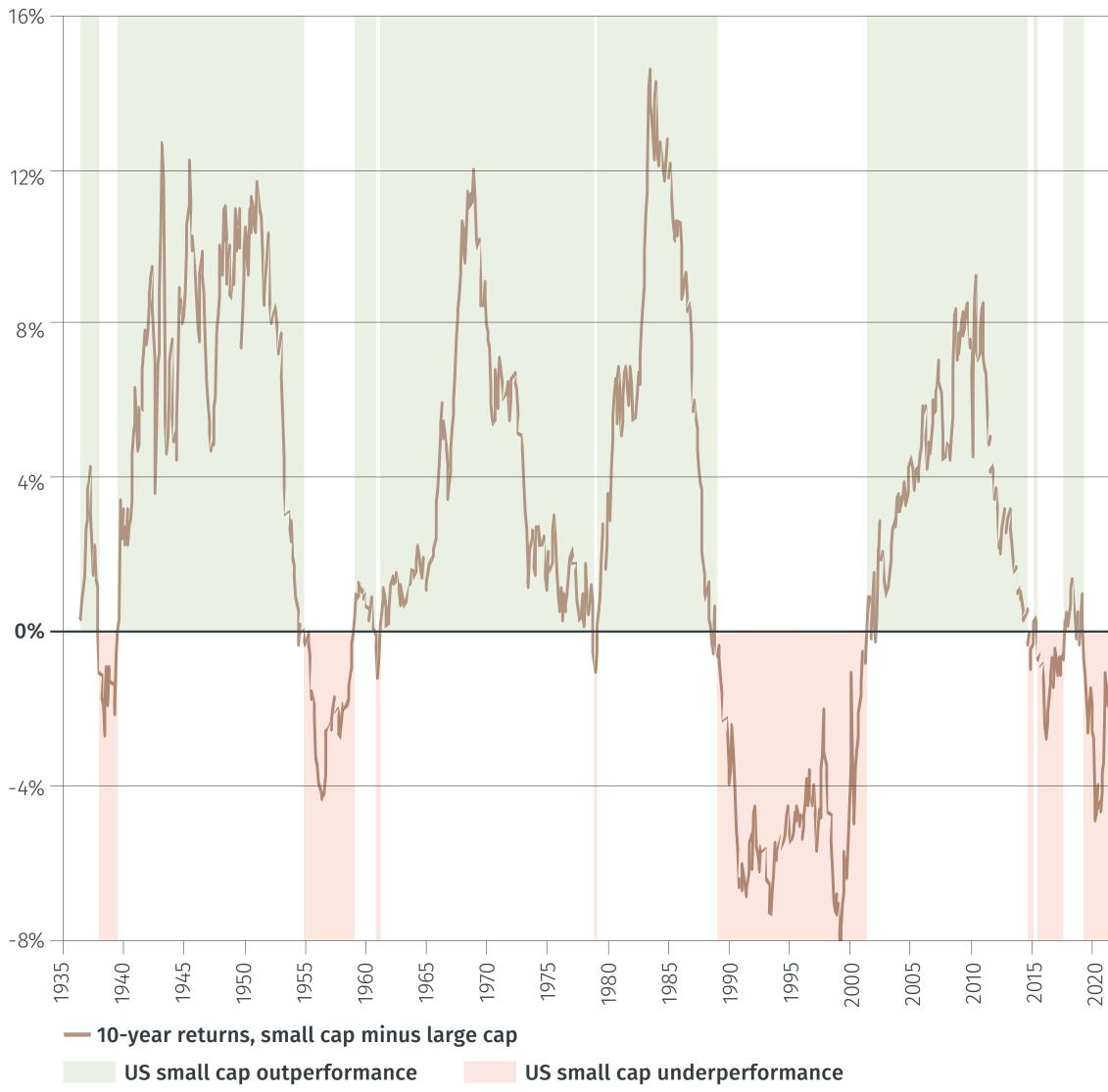
Small cap stocks have historically produce higher returns than large cap stocks over time: the so-called small cap effect.

69% of the calender months since the 1930s small caps have produced higher returns.

Small cap stocks' share of overall US market capitalisation has fallen to just under 2%, from a peak of over 9% in the 1980s. One of the main reasons is that the trend towards passive investing has tended to favour large cap stocks, while small cap stocks have less representation in widelytracked passive indices.

An alternative to outright small cap selection is to favour an equally-weighted broader index which gives less weight to the very large cap tech stocks (which drove the US equity market appreciation in 2023) and more weight to smaller cap stocks.

US small cap returns



Source: Kenneth French database and EFGAM calculations. Period over which returns are assessed: August 1926 to September 2023.

Past performance is not indicative of future results.



How did we do in 2023?



Each December we review the Outlook we presented a year earlier. Economic developments – inflation and growth - progressed broadly as we expected. Notably, we did not share the widespread pessimism about the US economy and favoured the consumer discretionary sector: that worked out well. The renaissance in Japanese corporate earnings also continued, as we expected. Our favouring of investment grade corporate bonds and small cap stocks did not do so well. The dollar's exchange rate rose marginally, whereas we expected a decline. Overall, we scored 7 out of 10.

We expected that inflation rates would, finally, fall in the main advanced economies, with the US rate dropping to close to 3% by year-end. Inflation rates have declined broadly as we expected, with the latest readings showing US, eurozone, UK and Japanese CPI inflation

We expected geopolitical tensions to ease. They did, up until 7 October, but then spiked higher after the Hamas attack on Israel and the Israel-Gaza war. The Russia-Ukraine war continued but did not escalate. Elsewhere, however, there was an easing of tensions. Chinese relations with the

We expected 2023 to be a year of more normal GDP growth rates. That proved to be the case. For many, the main economic surprise of 2023 was that there was no US recession. In late 2022, the chance of that was put at 70%.⁶ The outturn was quite different: no recession recession seems to have been and growth of over 2%.⁷

01. Inflation (finally) subsides

at 3.1%, 2.4%, 4.6% and 3.3%, respectively. We expected inflation rates in emerging economies to be much less of a concern. That was the case. Notably, China re-entered deflation, with the CPI falling 0.5% year-on-year in November.

Partially correct **02.** Geopolitical tensions ease

west improved, with a series of bilateral meetings between China and the US, Australia and the EU. Under India's G20 presidency a joint communique was agreed and the African Union was welcomed as a G20 member. The BRICS group also widened its membership to include five more economies.

03. Global growth: back to reality

We were more optimistic than the consensus, thinking that a recession, if it did occur, would be mild and only start late in the year. In the UK and the eurozone (notably Germany), we thought a recession was almost inevitable: zero growth or a mild the outturn.

04. Japan: renaissance continues

We expected the Japanese renaissance (defined, in particular, as a revival of corporate earnings) to continue. That proved to be the case. Corporate earnings rose by 8%, faster than nominal GDP (5% growth). The Japanese equity market, reflecting this

trend, produced the highest local currency returns of the major developed markets. In US dollar terms, however, these were undermined by continued weakness of the yen.

Partially correct **U5.** Emerging economies recover

We expected that, after years in which they had underperformed developed markets, 2023 would be a much better year for emerging markets. That was the case in bond markets (hard currency emerging market bonds produced higher returns than developed market bonds);

but emerging market equities underperformed. Although China's economic growth was weaker than many expected, growth in India and Brazil was stronger than consensus expectations at the start of the year.

⁷ Source: Bloomberg Consensus, 5 December 2023.

⁶ https://www.bloomberg.com/news/articles/2022-12-20/economistsplace-70-chance-for-us-recession-in-2023?sref=dNFL42AE



We thought the US dollar had likely peaked (at overvalued levels) on both its nominal and real exchange rate indices in late 2022. Given that, and the prospective evolution of monetary policy and current account balances, we saw a weakening trend in 2023. That happened in the first half of 2023, but by early-December

We expected the 'bond vigilantes' to be on the lookout for any country where there were concerns about inflation and excessive fiscal and monetary stimulus. That followed the vigilantes' surprise reappearance in 2022, when the UK gilt market was hit hard in response to an unfunded, poorly-explained

We saw investment grade corporate bonds, notably in the US and UK, offering a better return/risk profile than either government bonds or high yield debt in 2023. They did provide higher returns than government bonds. But high yield bonds were the top-performing sector in the year. Stronger-than-

06. Weaker US dollar trend

Correct • Bond vigilantes on patrol

fiscal stimulus. The vigilantes were, indeed, out in force in 2023. 30-year yields were driven above 5% in the US and UK. Benchmark US 10-year yields touched 5% in the US. And, under pressure from financial markets, the Bank of Japan finally eased its ceiling on 10-year yields in November, allowing a rise towards 1%.

the dollar's DXY index was

broadly unchanged from its

end-2022 level. The pattern

The dollar strengthened against

the Japanese yen, Australian

dollar and Chinese renminbi;

but weakened against the euro,

pound sterling, Swiss franc and

against a range of major

currencies is interesting.

the Brazilian real.

Partly correct **08.** Investment grade bonds look attractive

expected US economic growth favoured such bonds. as did the fact that they have a lower sensitivity to rising government bond yields. The shrinking of the high yield universe (as several large companies rose to become investment grade and there was very limited high yield issuance) also helped.

09. Global small caps

We saw good opportunities in the global small cap sector. We cited three factors favouring small over large cap stocks: they are typically quicker to adapt to changing economic circumstances; they were attractively valued relative to large caps in late 2022; and they tend to outperform large

cap stocks over the long-term. Additionally, we expected a move back towards active from passive investment strategies, which would tend to favour small cap stocks. At the global level, that strategy did not work out well although there were regional variations: small cap Asian stocks did well.

Correct **IU.** Consumer discretionary sector

Our contrarian sector view was to favour consumer discretionary stocks. There were three main reasons: we expected consumers to be prepared to run down further the savings accumulated during the pandemic; we thought that wage growth would remain resilient; and

with high mortgage costs inhibiting home moving, we expected more spending on home improvements. Broadly, those factors did play out. Total returns from that sector were over 20%, well ahead of the returns from the MSCI World index.

Overall score for our 2023 predictions



Important disclaimers

This document has been produced by EFG Asset Management (UK) Limited for use by the EFG International ("EFG Group" or "EFG") worldwic subsidiaries and affiliates within the EFG Group. EFG Asset Management (UK) Limited is authorised and regulated by the UK Financial Condu Authority, registered no. 07389736. Registered address: EFG Asset Management (UK) Limited, Park House, 116 Park Street, London W1K 6AP, Ur Kingdom, telephone +44 (0)20 7491 9111.

This document has been prepared solely for information purposes. The information contained herein constitutes a marketing communicat and should not be construed as financial research or analysis, an offer, a public offer, an investment advice, a recommendation or solicitat to buy, sell or subscribe to financial instruments and/or to the provision of a financial service. It is not intended to be a final representation of the terms and conditions of any investment, security, other financial instrument or other product or service. The content of this docume is intended only for persons who understand and are capable of assuming all risks involved. Further, this document is not intended to proany financial, legal, accounting or tax advice and should not be relied upon in this regard. The information in this document does not take into account the specific investment objectives, financial situation or particular needs of the recipient. You should seek your own profession advice (including tax advice) suitable to your particular circumstances prior to making any investment or if you are in doubt as to the information in this document.

The information provided in this document is not the result of financial research conducted by EFGAM's research department. Therefore, it not constitute investment or independent research as defined in EU regulation (such as "MIFID II" or "MIFIR") nor under the Swiss "Directive the Independence of Financial Research" issued by the Swiss Banking Association or any other equivalent local rules.

The value of investments and the income derived from them can fall as well as rise, and you may not get back the amount originally invest Past performance is no indicator of future performance. Investment products may be subject to investment risks, involving but not limited currency exchange and market risks, fluctuations in value, liquidity risk and, where applicable, possible loss of principal invested.

Although information in this document has been obtained from sources believed to be reliable, no member of the EFG group represents of warrants its accuracy, and such information may be incomplete or condensed. Any opinions in this document are subject to change without notice. This document may contain personal opinions which do not necessarily reflect the position of any member of the EFG group. To the fullest extent permissible by law, no member of the EFG group shall be responsible for the consequences of any errors or omissions hereir or reliance upon any opinion or statement contained herein, and each member of the EFG group expressly disclaims any liability, including (without limitation) liability for incidental or consequential damages, arising from the same or resulting from any action or inaction on the of the recipient in reliance on this document.

EFG and its employees may engage in securities transactions, on a proprietary basis or otherwise and hold long or short positions with reg to the instruments identified herein; such transactions or positions may be inconsistent with the views expressed in this document.

The availability of this document in any jurisdiction or country may be contrary to local law or regulation and persons who come into possession of this document should inform themselves of and observe any restrictions. This document may not be reproduced, disclosed distributed (in whole or in part) to any other person without prior written permission from an authorised member of the EFG group.

Financial intermediaries/independent asset managers who may be receiving this document confirm that they will need to make their own independent decisions and in addition shall ensure that, where provided to end clients/investors with the permission from the EFG Group content is in line with their own clients' circumstances with regard to any investment, legal, regulatory, tax or other considerations. No liab is accepted by the EFG Group for any damages, losses or costs (whether direct, indirect or consequential) that may arise from any use of th document by the financial intermediaries/independent asset managers, their clients or any third parties.

Comparisons to indexes or benchmarks in this material are being provided for illustrative purposes only and have limitations because indexes indexes of benchmarks in this material are being provided for illustrative purposes only and have limitations because indexes of benchmarks in the second s and benchmarks have material characteristics that may differ from the particular investment strategies that are being pursued by EFG and securities in which it invests.

The information and views expressed herein at the time of writing are subject to change at any time without notice and there is no obligat to update or remove outdated information.

Independent Asset Managers: in case this document is provided to Independent Asset Managers ("IAMs"), it is strictly forbidden to be reproduced, disclosed or distributed (in whole or in part) by IAMs and made available to their clients and/or third parties. By receiving this document IAMs confirm that they will need to make their own decisions/judgements about how to proceed and it is the responsibility of IA to ensure that the information provided is in line with their own clients' circumstances with regard to any investment, legal, regulatory, tax other consequences. No liability is accepted by EFG for any damages, losses or costs (whether direct, indirect or consequential) that may a from any use of this document by the IAMs, their clients or any third parties.

If you have received this document from any affiliate or branch referred to below, please note the following: 16 | Outlook 2024

vide Iduct United Pation	Bahamas: EFG Bank & Trust (Bahamas) Ltd is licensed by the Securities Commission of the Bahamas pursuant to the Securities Industry 2011 and Securities Industry Regulations, 2012 and is authorised to conduct securities business in and from The Bahamas including deal securities, arranging dealing in securities, managing securities and advising on securities. EFG Bank & Trust (Bahamas) Ltd is also license the Central Bank of The Bahamas pursuant to the Banks and Trust Companies Regulation Act, 2000 as a Bank and Trust company. Regist office: Goodman's Bay Corporate Centre West Bay Street and Sea View Drive, Nassau, The Bahamas.
ation tion nent rovide	Bahrain: EFG AG Bahrain is a branch of EFG Bank AG as licensed by the Central Bank of Bahrain (CBB) as Investment Business Firm Categoria and is authorised to carry out the following activities: a) Dealing in financial instruments as agents; b) Arranging deals in financial instruct of Managing financial instruments; d) Advising on financial Instruments; and e) Operating a Collective Investment Undertaking. Register address: EFG AG Bahrain Branch, Manama / Front Sea / Block 346 / Road 4626 / Building 1459 / Office 1401 / P O Box 11321 Manama K of Bahrain.
sional it does ive on	Cayman Islands: EFG Wealth Management (Cayman) Ltd, is licensed and regulated by the Cayman Islands Monetary Authority ("CIMA") to securities investment business in or from within the Cayman Islands pursuant to the Securities Investment Business Law (as revised) of Cayman Islands. Registered Office: Suite 3208, 9 Forum Lane, Camana Bay, Grand Cayman KY1-1003, Cayman Islands. EFG Bank AG, Cayma Branch, is licensed as a Class B Bank and regulated by CIMA. Registered Office: EFG Wealth Management (Cayman) Ltd., Suite 3208, 9 Forum Camana Bay, Grand Cayman KY1-1003, Cayman Islands. Cayman Bay, Grand Cayman KY1-1003, Cayman Islands.
ested. ed to,	Cyprus: EFG Cyprus Limited is an investment firm established in Cyprus with company No. HE408062, having its registered address at Ken 23, Globe House, 6th Floor, 1075, Nicosia, Cyprus. EFG Cyprus Limited is authorised and regulated by the Cyprus Securities and Exchange Commission (CySEC).
s or out he ein, ng he part	Dubai: EFG (Middle East) Limited is regulated by the DFSA. This material is intended "for professional clients only". Registered address: E (Middle East) Limited DIFC, Gate Precinct 5, 7th Floor PO Box 507245 - Dubai, UAE.
	Greece: EFG Bank (Luxembourg) S.A., Athens Branch is an non-booking establishment of EFG Bank (Luxembourg) S.A. which is authorised promote EFG Bank (Luxembourg) S.A.'s products and services based on the EU freedom of establishment pursuant to a license granted be Luxembourg financial supervisory authority "CSSF". Registered address: 342 Kifisias Ave. & Ethnikis Antistaseos Str 154 51 N. Psychiko, G Commercial Registry no. 143057760001.
egard d or n up, the	Hong Kong: EFG Bank AG, Hong Kong branch (CE Number: AFV863) ("EFG Hong Kong") is authorized as a licensed bank by the Hong Kong Monetary Authority pursuant to the Banking Ordinance (Cap. 155, Laws of Hong Kong) and is authorized to carry out Type 1 (dealing in securities), Type 4 (advising on securities) and Type 9 (asset management) regulated activities in Hong Kong. Registered address: EFG Ba AG Hong Kong branch, 18th floor, International Commerce Centre, 1 Austin Road West, Kowloon, Hong Kong. To the fullest extent permises by law and the applicable requirements to EFG Hong Kong under the Code of Conduct for Persons Licensed by or Registered with the Securities and Futures Commission, EFG Hong Kong shall not be responsible for the consequences of any errors or omissions herein, or information or statement contained herein. EFG Hong Kong expressly disclaims any liability, including (without limitation) liability for in or consequential damages, arising from the same or resulting from any action or inaction on the part of the recipient in reliance on this document.
ability this	Liechtenstein: EFG Bank von Ernst AG is regulated by the Financial Market Authority Liechtenstein. Registered address: EFG Bank von Err Egertastrasse 10 - 9490 Vaduz, Liechtenstein.
ndexes	Jersey: EFG Wealth Solutions (Jersey) Limited is regulated by the Jersey Financial Services Commission in the conduct of investment bus under the Financial Services (Jersey) Law 1998.
nd ation	Luxembourg: EFG Bank (Luxembourg) S.A. is authorised by the Ministry of Finance Luxembourg and supervised by the Commission de Surveillance du Secteur Financier (CSSF). EFG Bank (Luxembourg) S.A. is Member of the Deposit Guarantee Fund Luxembourg (F.G.D.L For de Garantie des Dépôts Luxembourg) and Member of the Luxembourg Investor Compensation Scheme (S.I.I.L Système d'Indemnisation Investisseurs Luxembourg). R.C.S. Luxembourg no. B113375. Registered address: EFG Bank (Luxembourg) S.A 56, Grand-Rue, L-1660 Luxembourg)
nis FIAMs ax or arise	Portugal: EFG Bank (Luxembourg) S.A Sucursal em Portugal is authorised and supervised by Banco de Portugal (register 280) and the of the Portuguese securities market commission, (register 393) for the provision of financial advisory and reception and transmission of or EFG Bank (Luxembourg) S.A Sucursal em Portugal is a non-booking branch of EFG Bank (Luxembourg) S.A., a public limited liability con incorporated under the laws of the Grand Duchy of Luxembourg, authorised and supervised by the CSSF (Commission de Surveillance de Secteur Financier). Lisbon Head Office: Avenida da Liberdade n.º 131 - 6° Dto., 1250 - 140 Lisboa. Porto agency: Avenida da Boavista, n.º 1 Escritório 6.2, 4100-133 Porto. Companies Registry Number: 980649439.
	ESCHLONO 6.2, 4100-133 PORLO. COMPANIES REGISTRY NUMBER: 980649439.



try Act, ealing in nsed by istered

egory 2 truments; ered Kingdom

to provide of the nan orum Lane,

ennedy

EFG

ed to by the General

- Ŋ
- Bank ssible

or of any incidental nis

rnst AG

usiness

Fonds on des embourg e CMVM, orders. ompany du 1837 -

Important disclaimers

Monaco: EFG Bank (Monaco) SAM is a Monegasque Limited Company with a company registration no. 90 S 02647 (Répertoire du Commerce et de l'Industrie de Monaco). EFG Bank (Monaco) SAM is a bank with financial activities authorised and regulated by the "Autorité de Contrôle Prudentiel et de Résolution" (French Prudential Supervision and Resolution Authority and by the "Commission de Contrôle de Activités Financières" (Monegasque Commission for the Control of Financial Activities). Registered address: EFG Bank (Monaco) SAM, Villa les Aigles, 15, avenue d'Ostende – BP 37 – 98001 Monaco (Principauté de Monaco), telephone: +377 93 15 11 11. The recipient of this document is perfectly fluent in English and waives the possibility to obtain a French version of this publication.

People's Republic of China ("PRC"): EFG Bank AG Shanghai Representative Office is approved by China Banking Regulatory Commission and EFG Asset Management (North America) Corp. ("EFGAM NA") is a US Securities and Exchange Commission (SEC) Registered Investment Adviser registered with the Shanghai Administration for Industry and Commerce in accordance with the Regulations of the People's Republic of China For more information on EFGAM NA Corp, its business, affiliations, fees, disciplinary events, and possible conflicts of interests please visit the for the Administration of Foreign-invested Banks and the related implementing rules. Registration No: 310000500424509. Registered address: SEC Investment Advisor Public Disclosure website (https://adviserinfo.sec.gov/) and review its Form ADV. Room 65T10, 65 F, Shanghai World Financial Center, No. 100, Century Avenue, Pudong New Area, Shanghai. The business scope of EFG Bank AG Information for investors in Australia: Shanghai Representative Office is limited to non-profit making activities only including liaison, market research and consultancy.

Singapore: EFG Bank AG, Singapore branch (UEN No. T03FC6371J) is licensed as a wholesale bank by the Monetary Authority of Singapore pursuant to the Banking Act 1970, an Exempt Financial Adviser as defined in the Financial Advisers Act 2001 and an Exempt Capital Markets This document has been prepared and issued by EFG Asset Management (UK) Limited, a private limited company with registered number 07389736 and with its registered office address at Park House, Park Street, London W1K 6AP (telephone number +44 (0)20 7491 9111). EFG Asset Services Entity under the Securities and Futures Act 2001. This advertisement has not been reviewed by the Monetary Authority of Singapore. Registered address: EFG Bank AG Singapore Branch, 79 Robinson Road, #18-01, Singapore 068897. This document does not have regard to the Management (UK) Limited is regulated and authorized by the Financial Conduct Authority No. 536771. specific investment objectives, financial situation or particular needs of any specific person. This document shall not constitute investment EFG Asset Management (UK) Limited is exempt from the requirement to hold an Australian financial services licence in respect of the financial advice or a solicitation or recommendation to invest in this investment or any products mentioned herein. EFG Singapore and its respective services it provides to wholesale clients in Australia and is authorised and regulated by the Financial Conduct Authority of the United Kingdom officers, employees or agents make no representation or warranty or guarantee, express or implied, as to, and shall not be responsible for, the (FCA Registration No. 536771) under the laws of the United Kingdom which differ from Australian laws. accuracy, reliability or completeness of this document, and it should not be relied upon as such. EFG Singapore expressly disclaims any liability, including (without limitation) liability for incidental or consequential damages, arising from the same or resulting from any action or inaction This document is personal and intended solely for the use of the person to whom it is given or sent and may not be reproduced, in whole or in on the part of the recipient in reliance on this document. You should carefully consider, the merits and the risk inherent in this investment part, to any other person. and based on your own judgement or the advice from such independent advisors whom you have chosen to consult, evaluate whether the ASIC Class Order CO 03/1099 investment is suitable for you in view of your risk appetite, investment experience, objectives, financial resources and circumstances, and make such other investigation as you consider necessary and without relying in any way on EFG Singapore.

EFG Asset Management (UK) Limited notifies you that it is relying on the Australian Securities & Investments Commission (ASIC) Class Order CO 03/1099 (Class Order) exemption (as extended in operation by ASIC Corporations (Repeal and Transitional Instrument 2016/396) for UK Financial Switzerland: EFG Bank AG, Zurich, including its Geneva and Lugano branches, is authorised and regulated by the FINMA. Registered Office: EFG Conduct Authority (FCA) regulated firms which exempts it from the requirement to hold an Australian financial services licence (AFSL) under the Bank AG, Bleicherweg 8, 8001 Zurich, Switzerland. Registered Swiss Branches: EFG Bank SA, 24 quai du Seujet, 1211 Geneva 2, and EFG Bank SA, Corporations Act 2001 (Cth) (Corporations Act) in respect of the financial services we provide to you. Via Magatti 2, 6900 Lugano.

United Kingdom: EFG Private Bank Limited is authorised by the Prudential Regulation Authority and regulated by the Financial Conduct Authority and the Prudential Regulation Authority. EFG Private Bank Limited is a member of the London Stock Exchange. Registered company no. 02321802. Registered address: EFG Private Bank Limited, Park House, 116 Park Street, London W1K 6AP, United Kingdom, telephone +44 (0)20 7491 9111.

USA:

EFG Asset Management (Americas) Corp ("EFGAM Americas") is a U.S. Securities and Exchange Commission ("SEC") registered investment adviser providing investment advisory services. Registration with the SEC or any state securities authority does not imply any level of skill or training. In order that we may provide financial services to you, and for us to comply with the Class Order, you must be a 'wholesale client' within the EFGAM Americas may only transact business or render personalized investment advice in those states and international jurisdictions where meaning given by section 761G of the Corporations Act. Accordingly, it is registered, has notice filed, or is otherwise excluded or exempted from registration requirements. An investor should consider his or her by accepting any documentation from us prior to the commencement of or in the course of us providing financial services to you, you: investment objectives, risks, charges and expenses carefully before investing. For more information on EFGAM Americas, its business practices, background, conflict of interests, fees charged for services and other relevant information, please visit the SEC's public investor information site • warrant to us that you are a 'wholesale client'; at: https://www.investor.gov. Also, you may visit: https://adviserinfo.sec.gov/firm/summary/158905. In both of these sites you may obtain copies • agree to provide such information or evidence that we may request from time to time to confirm your status as a wholesale client; of EFGAM Americas's most recent Form ADV Part 1, Part 2 and Form CRS. EFGAM Americas Registered address: 701 Brickell Avenue, Suite 1350 – Miami, FL 33131. • agree that we may cease providing financial services to you if you are no longer a wholesale client or do not provide us with information or

EFG Capital International Corp. ("EFG Capital") is a U.S. Securities and Exchange Commission ("SEC") registered broker-dealer and member of the Financial Industry Regulatory Authority ("FINRA") and the Securities Investor Protection Corporation ("SIPC"). Securities products and and agree to notify us in writing within 5 business days if you cease to be a 'wholesale client' for the purposes of the financial services that we brokerage services are provided by EFG Capital. None of the SEC, FINRA or SIPC, have endorsed this document or the services and products provide to you. provided by EFG Capital and its U.S. based affiliates. Registered address: 701 Brickell Avenue, Ninth Floor & Suite 1350 – Miami, FL 33131.

EFG Capital and EFGAM Americas are affiliated by common ownership under EFGI and maintain mutually associated personnel. The products and services described herein have not been authorized by any regulator or supervisory authority, and further are not subject to supervision by any regulatory authority outside of the United States. Please note the content herein was produced and created by EFG Bank AG/EFG Asset Management (UK) Limited (as applicable). This material is not to be construed as created or otherwise originated from EFG Capital or EFGAM Americas. Neither EFGAM Americas nor EFG Capital represent themselves as the underlying manager or investment adviser of this Fund/ product or strategy.

For Professional, Institutional and Wholesale Investors Only.

- - UK Regulatory Requirements
- The financial services that we provide to you are regulated by the FCA under the laws and regulatory requirements of the United Kingdom which are different to Australia. Consequently any offer or other documentation that you receive from us in the course of us providing financial services to you will be prepared in accordance with those laws and regulatory requirements. The UK regulatory requirements refer to legislation, rules enacted pursuant to the legislation and any other relevant policies or documents issued by the FCA.
 - Your Status as a Wholesale Client

evidence satisfactory to us to confirm your status as a wholesale client;

Disclaimer: These illustrations have been produced by artificial intelligence. While they may incorporate real-world elements, please be aware that the overall composition and details are digitally created.

© EFG. All rights reserved







